# FEATURES

# DOORKING\*

# 9210 VEHICULAR

# SLIDE GATE OPERATOR





solid state motor control no relay contacts to wear out or burn



partial open open gate short distance for cars or open fully for trucks



**built in** power and reset switches



**limit switches** direct driven and easily adjustable

- Advanced microprocessor control board features programming switches to set the mode of operation required and includes builtin diagnostics
- Special anti-tailgating and partial open features help to reduce unauthorized vehicle access
- Selectable loop function (stop or reverse)
- Ports for plug-in loop detectors simplify wiring and make installation easy
- Two 115 VAC convenience outlets
- Built-in power and alarm reset switches
- Direct driven limit switches for precise gate control

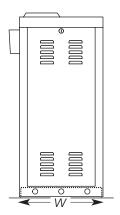
# ACCESS CONTROL SOLUTIONS

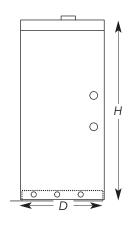


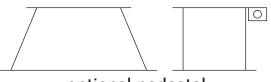


## SLIDE GATE OPERATORS

The model 9210 operator is designed for high security applications only—such as industrial locations, loading docks, factories, prisons, airport security areas, etc. Because of the need to prioritize security in these applications, the 9210 is designed as a fail-secure operator and requires manual operation to open the gate in the event of a power outage. To enhance security, the 9210 features an anti-tailgating circuit and an adjustable partial open feature to help prevent unauthorized vehicle access.







optional pedestal 31.25" W x 12" H x 18" D

79.4cm W x 30.5cm H x 45.7cm D

### **9210** 1 HP

16" W x 34" H x 16" D 40.6cm W x 86.3cm H x 40.6cm D

### **9210 Specs**

Class of operation III (Limited), IV (Restricted) Max Gate Length \* 100 Ft (30.4 m) Max Gate Weight \* 3000 Lbs. (1360 kg)

HP

1HP

1HP continuous duty

**1-Phase** 115 VAC, 15A 208 VAC, 7.5A 230 VAC, 7.4A Power

**3-Phase** 208 VAC, 3.4A 230 VAC, 3.3A

### **General Specs**

### Mechanical

Primary reduction: 40:1 gear running in a continuous oil bath

Chain: available with #50 or #60 roller chain. Specify which when ordering

Speed: approximately 10 inches/sec.

Housing: G90 galvanized steel painted charcoal grey

### **Manual Release**

Fail-secure operator. Electrical interlock prevents gate from starting during manual operation

### Operator kit

Includes chain brackets, hardware, and 20-feet (6 m) of #50 or #60 chain

### Note

This operator is not designed for applications serving the general public such as gated communities, apartment complexes, residential applications, public parking garages, etc.

### **Advanced Features**

Adjustable partial open limit

Selectable stop/reverse loop function

Anti-tailgating feature

Solid-state motor relays

Power boost start circuit

Direct driven limit switches for precise gate control

Built-in power and reset switches

Two 115 VAC convenience outlets

Ports for plug-in open and reverse loop detectors (DKS loop detectors only)

### **Options**

Heavy-duty pedestal style mounting stand (recommended for gates over 30 feet to allow use of chain support rail). Must be used with gates weighing over 1500 lbs

Gate Tracker reporting output provides operator data to access control system (DKS 1833, 1835, 1837 or 1838 only)

### **Operating Temp**

10°F to 140°F

-12°C to 62°C

Optional heater kit recommended for colder environments

### **Shipping Weight**

Approximately 225 lbs (102 kg)

### Warranty

5-year limited factory warranty

Distributed by:

### DOORKING, INC.

120 Glasgow Avenue, Inglewood, California 90301 U.S.A. Tel: 310-645-0023 FAX: 310-641-1586 www.doorking.com

© 2008 All Rights Reserved. Product specifications may change without notice. Rev. 8/08

### **MEMBER:**















<sup>\*</sup> Assumes gate to be level and in good operating condition.